

AMOREPACIFIC Corporation

2012 Earnings Release

AMOREPACIFIC Group IR

'13. 02. 07

- -Contents -
- 1.2012 Earnings Summary
- 2. Earnings by Division
 - 2.1. Domestic Cosmetics
 - 2.2. Overseas Cosmetics
 - 2.3. MC & S
- 3. 4Q Earnings Summary
- 4. Financial Summary

As a note, it is suggested to use this material only as a reference, as it contains information and data that are subject to changes without prior notice due to uncertainties, changes in the organizational structure, redefinition of accounting policies, etc., and may cause the actual results to differ from those stated or implied in this material. AMOREPACIFIC Corp. has adopted the K-IFRS since 2011.

1. 2012 Earnings Summary

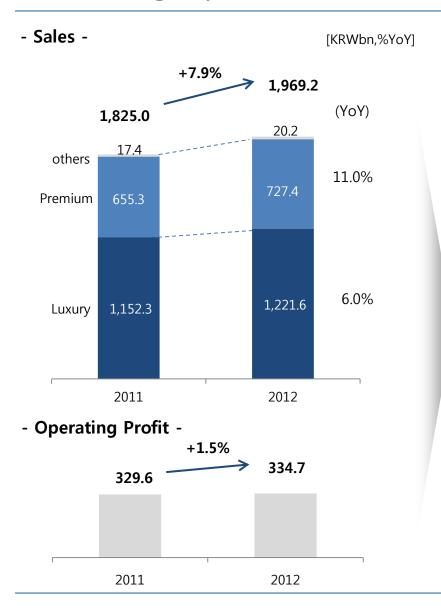
Salac and Drofits

Sales up 12% to KRW 2,849.5bn, OP down 2% to KRW 364.3bn

- Strong sales growth delivered by innovative new product launches and accelerated overseas business expansion
- Slightly decreased OP due to 1) decreased demand for luxury products 2) increased marketing expenses
 - 3) investments in overseas markets expansion

Sales and Profits						
	2011	(%)	2012	(%)	Y on Y (%)	
Sales	2,554.7	(100.0)	2,849.5	(100.0)	11.5	
Cosmetics (Domestic)	1,825.0	(71.4)	1,969.2	(69.1)	7.9	
Cosmetics (Overseas)	327.2	(12.8)	442.8	(15.5)	35.3	
MC&S	402.5	(15.8)	437.5	(15.4)	8.7	
Operating Profit	372.9	(14.6)	364.3	(12.8)	-2.3	
Cosmetics (Domestic)	329.6	(18.1)	334.7	(17.0)	1.5	
Cosmetics (Overseas)	3.0	(0.9)	-9.5	(-2.2)	-418.6	
MC&S	40.2	(10.0)	39.1	(8.9)	-2.9	
Consolidated Net Profit	327.3	(12.8)	268.4	(9.4)	-18.0	

2. Earnings by Division _ Domestic Cosmetics (1/3)



Sales of KRW 1,969.2bn (+8%), OP of KRW334.7bn (+2%) Solid sales performance thanks to the new products responsive to the customer needs

[Luxury] Increased inflow of new customers behind new product launch (Cushion type) /Strong sales growth in Duty-free backed by increased purchasing by foreign travelers

- **D2D:** Weaker sales growth due to the economic downturn and intensified competition
- **Duty-free**: Solid growth backed by continued inflow of foreign travelers and duty-free exclusive product launches / Completion of new brand launch (Mamonde) and expanded counter space thanks to strengthened bargaining power
- Domestic Dep. store: Strengthened market position in the base makeup category and increased market share backed by increased inflow of young customers behind new product launch (Hera UV Mist Cushion) / Expanded coverage in natural cosmetics market through store expansions for our 'Primera' brand

[Premium] Gained market share and continued solid growth on the strength of launching reasonable priced products and hit products

- **Specialty store:** Increased inflow of new customers and robust sales growth delivered by strong sales of hit products (Air Cushion), new products (Bio Essence) and entry-level products (MODI nail) / Strengthened store efficiency through store renewals and differentiated operational strategies for different sales districts
- **Hypermarket:** Increased sales volume thanks to new products targeting trading down demand ('Hanyul' Optimized Serum, 'IOPE' Bio Essence etc)
- **On-line:** Robust growth throughout all channels thanks to the differentiation of products by distributer and the increased sales of hit products

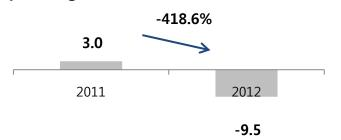
[Operating Profit] Slightly increased OP due to the weakened consumption and increased investments

- Decreased sales of luxury brands and increased sales of lower margin products (Cushion, vibratory machines etc)
- Increased marketing expenses to reinforce the brand awareness and to strengthen our position in new categories
- · Larger depreciation charges due to increased investments in facilities
- Increase in distribution commissions due to the strong growth of the DFS and On-line channels

2. Earnings by Division _ Overseas Cosmetics (2/3)



- Operating Profit -



Sales of KRW 442.8bn (+35%), OP of KRW -9.5bn(-419%)

Expanded coverage in growth markets(China, Asean) and developed markets(US, Japan) resulted in strong performance of overseas business

[China] Strengthened marketing activities and channel/brand portfolio resulted in solid sales growth

- **Mamonde**: Accelerated store expansion and increased sales of hit products(BB cream) led to an expanded customer base and brand experiences / Tapping on new channels(Home shopping, Internet etc)
- Laneige: Reinforced brand concept through store renewals and marketing activities / Improved store efficiency and strengthened profitability through strong sales growth of hit products and penetration into new channels
- **Sulwhasoo**: On-line/magazine advertising and VIP marketing resulted in strengthened brand recognition / Sales growth behind opening new counters and launching new lines
- Innisfree: Accelerated growth through marketing activities and successful store expansion

[France] Decreased sales due to the economic downturn / Operating loss due to one off cost related to the restructuring of organization and distribution channel (KRW 11bn)

[US] Expanded coverage of distribution channel and district led to solid sales growth with profitability improvement

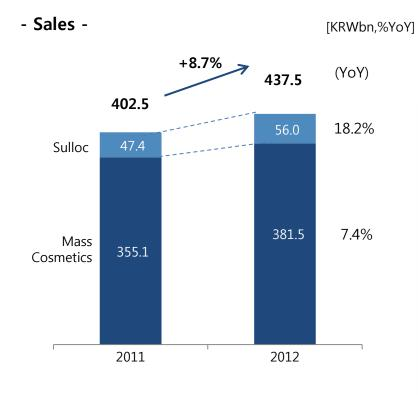
- **AP:** Increased volume growth thanks to the improved same store sales growth, Store expansion (Nordstrom) and penetration into online channel
- **Amore shop:** Extended business to new regions such as China town / Continued sales growth thanks to the improved same store sales growth

[Asia] Secured growth of drivers through new brand launches and store expansion

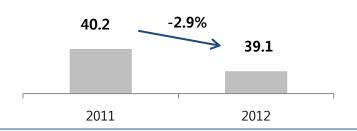
- Launching 'Sulwhasoo' brand targeting luxury segment(Singapore, Taiwan, Thailand)
- Expanded Hong Kong business with 'Etude' brand
- Improved brand awareness through TV advertising/ Increased same store sales growth driven by strong sales of hit products and store expansion of 'Laneige' brand (Malaysia +64%, Singapore +111%, Taiwan +21%)
- Strong sales growth(+50%) in Japan behind by solid performance of 'Etude brand and penetration into new channels such as CVS, Drugstore and Home shopping / Improved efficiency of existing business



2. Earnings by Division $_$ MC&S (3/3)



- Operating Profit -



Sales of KRW 437.5bn (+9%), OP of KRW 39.1bn (-3%)

Increased sales of premium products and successful launch of functional new products led to strengthened market leadership

[MC] Robust sales growth thanks to new line launches and increased sales of hit products

- Expanded Premium functional product lines ('Mis-en-scene' Hello Bubble Foam Color, 'Ryoe' Jinsaengbo, 'Happy Bath' Perfume line) led to increased market share in the hair/body category
- Launch of channel exclusive product in CVS and Drugstore channel to meet customer demands('Mis-en-scene' Style Kiss for drugstore)
- Introduced a traditional herbal medicine brand, 'illi', that targets the premium body care segment

[Sulloc] Successful launch of premium functional products and strengthened customer interaction led to solid sales growth

- Solid sales growth of blended tea(O'Sulloc Blend) and functional products(Plus line)
- Rapid sale growth in Department stores and tea house cafes on the strength of increased brand awareness which was achieved by increasing exposure to the Sulloc brand experience

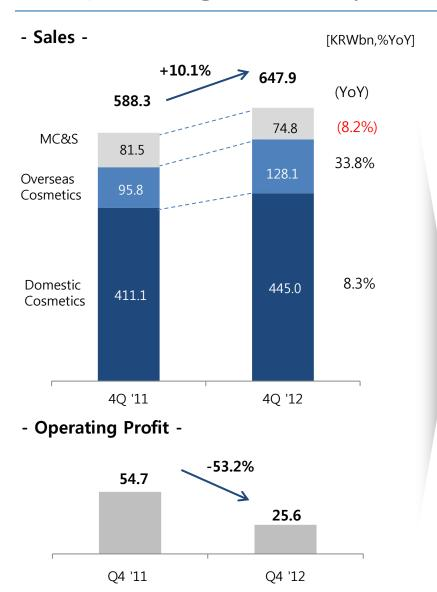
[Operating Profit] Increased investments in launching a new brand and new lines resulted in decreased operating profits

- · Increased promotion costs due to intensified competition
- Investments in new brand('illi') and baby category caused an increase in marketing expenses

[Major brands performance]



3. 4Q Earnings Summary



Sales of KRW 647.9bn (+10%), OP of KRW 25.6bn (-53%)

Solid sales growth driven by diversified distribution channels and a balanced brand portfolio / Decreased operating profit due to the increased SG&A costs

[Domestic Cosmetics] Robust sales growth behind strong performance in Duty-free and On-line channels

- Due to the slow domestic economy and trading down trend, luxury channels (D2D and domestic Dep. store) showed slower growth
- Opening new counters for 'Mamonde' and 'Hera' brand in Duty-free channel / Launch of 'Verite' UV Multi Cushion in major Home shopping distributors led to strong sales growth of the On-line channel
- Weaker sales growth of luxury channel/ Increased ratio of cost of sales due to the strong sales of make-up products / Increased distribution commission resulted in weaker operating profit growth

[Overseas Cosmetics] Continued store expansion and brand introduction led to increased sales and enabled us to secure mid to long term growth momentum

- China: Solid sales growth continued through store expansion(+84) and improved store efficiency of the 'Laneige' brand but increased investments in new business(D2D, 'Innisfree', 'Sulwhasoo') decreased operating profits
- Asean: Launched 'Sulwhasoo' in Thailand (2) and 'Etude' in Hong Kong (1), Robust sales growth in Singapore backed by completion of equity acquisition of the 'Etude' brand (Malaysia +50%, Singapore +190%, Japan +46%)
- France: Increased one off costs due to the restructuring and inventory clearance

[MC&S] Decreased sales and operating profit due to the holiday season time lag, expenses carried forward and increased marketing investments

- MC: Decreased sales due to the government regulation on Hypermarket channel / Decreased operating profit due to increased promotions and advertising for 'illi' brand and costs carried forward in October
- Sulloc: Launch of 'Holiday Collection' and increased sales of premium products led to strong sales growth / Increased operating losses due to increased marketing activities on O'Sulloc tea house and new products

4. Financial Summary

Income Statement

[KRWbn]	2011		2012	
[IKIKWBII]		%		%
Sales	2,554.7	100.0	2,849.5	100.0
Gross Profit	1,780.1	69.7	2,002.3	70.3
SG&A expenses	1,407.2	55.1	1,638.0	57.5
Operating profit	372.9	14.6	364.3	12.8
Non-operating Profit/Expenses	56.8		-3.6	
Profit before tax	429.6	16.8	360.6	12.7
Consolidated net income	327.3	12.8	268.4	9.4

Statements of Financial Position

[KRWbn]	2011. 12	2012.12
Assets	2,815.4	3,026.2
Current assets	753.7	8,04.2
Non-current assets	2,061.7	2,222.0
Liabilities	677.1	682.4
Current liabilities	426.0	4,17.2
Non-current liabilities	251.1	265.2
Shareholder's Equity	2,138.3	2,343.8
Capital stock	34.5	34.5
Additional paid-in capital	712.7	712.7
Capital surplus	7.7	7.8
Other components of equity	-1.8	-1.8
Accumulated other comprehensive income	-2.4	-12.0
Retained earnings	1,377.4	1,592.4
Non-controlling interest	10.2	10.2